
## JACKSON PRODUCT GUIDE







## **WEARE** WOODGRAIN

## WE VALUE:

Integrity. We hold ourselves to a high moral standard with virtue at our core. This standard continues to be the key driver of our success.

Servant Leadership. We aim to do what's best for our company and the greater good. We are environmental stewards, using and reusing raw materials throughout our product offering.

**Respect for People.** After 60 years in business, we're proud to be family-owned. We see our employees and customers as part of our family, and believe they should be treated with the same care and attention.

**Continuous Improvement.** As our company grows, we continuously seek new ways to improve ourselves while delivering quality products. We provide the best selection at the lowest total cost of ownership.

Exceeding Customer Expectations. The products we offer and people we serve are diverse, but our commitment to our customers is the same. From homeowners to pet owners to builders, we offer practical solutions that beautify homes. We aim to provide the best experience to every customer, every time.

## **FIND OUT MORE ABOUT US:**







## **TABLE OF CONTENTS**

# LOCATIONS

Phoeni	
MILLWORK FACILITIES	DOOR FACILITIES
• JACKSON, MS 3974 I-55 Frontage Road Jackson, MS 39209 p: 800.756.0199 f: 855.655.1245	<ul> <li>HOFFMAN, NC</li> <li>2772 US Highway 1</li> <li>P.O. Box 188</li> <li>Marston, NC 28363</li> <li>p: 800.756.0299</li> <li>910.281.3116</li> <li>f: 910.281.5820</li> </ul>
<ul> <li>PHOENIX, AZ</li> <li>229 South 49<sup>th</sup> Avenue</li> <li>Phoenix, AZ 85043</li> <li>p: 800.756.0799</li> <li>602.272.2788</li> <li>f: 602.272.2662</li> </ul>	<ul> <li>ATLANTA, GA</li> <li>1301 Progress Center Aver Lawrenceville, GA 30043</li> <li>p: 866.915.8938 770.248.3021</li> <li>f: 208.452.1367</li> </ul>

LOCATIONS	3
MOULDING & DOOR SPECIES	4–5
MOULDING SIZE CHART	7

## MOULDING

<b>CEILING</b> CROWN CROWN ENHANCER	8–20 21	SCIOARE SCREEN PARTING LATTICE
	22–28	SCREEN HANDRA ROUND QUARTE S-4-S STO DOOR S CASING STOP BRICK M
WALL CHAIR RAIL/PANEL MOULD CHAIR RAIL BACKER CORNER	35–40 40 41	FLAT JAN SPLIT JAI EXTERIO
FLOOR BASE BASE CAP BASE SHOE	42–51 52 53	BRICK M DRIP CAI TIMELES
	00	FINISHE
		DECRAN BLOCKS
		DOWEL PREFIN
		BOARD

PICTURE MOULD SHINGLE SQUARE SCREEN STOCK PARTING STOP LATTICE SCREEN HANDRAIL	54 54 55-56 56 57 57 57 57 58 58 58 59 60 61 62
FLAT JAMB	S 63–65 65 65 66 67 67
EXTERIOR MOULDING BRICK MOULD/SET DRIP CAP	70 70
TIMELESS CRAFTSMAN	72–81
FINISHED ELEGANCE	82–87
DECRAMOLD <sup>®</sup> / BLOCKSHOP <sup>®</sup>	88–95
DOWELS AND PREFINISHED ASH	96–101
BOARDS	102–105
NOTES	88–89





• WINDOW FACILITIES

#### • DISTRIBUTION FACILITIES

#### • TITUSVILLE, FL

1450 Shepard Drive Titusville, FL 32780 p: 800.756.0399 321.385.3880 f: 321.385.3820

#### HOUSTON, TX

4343 Kennedy Commerce Drive Houston, TX 77032 p: 800.756.0499 281.372.0320

f: 855.211.5712

#### BALTIMORE, MD

enue 2020 Washington Boulevard Baltimore, MD 21230 p: 410.685.0838 f: 208.452.1477

## **MOULDING AND DOOR SPECIES**

Woodgrain Distribution offers a diverse selection of moulding and doors in a variety of species. Use these charts as a species guide when perusing our collection.

## MOULDING SPECIES IDENTIFICATION




**Raw Fingerjoint Pine** Light brown Paint







Solid Pine White to pale yellow with a reddish tint Stain



**Primed Fingerjoint Pine** Various shades of white with a light brown substrate Paint



Coral to deep red Stain



**Pine Veneer** White to pale yellow with a reddish tint Stain



PVC White Paint



## **DOOR SPECIES IDENTIFICATION**



**Knotty Alder** Light brown with hues of red or peach



**Douglas Fir** Yellowish tan to light, bright brown



Poplar Brown pale yellow to olive green



Ponderosa Pine Honey-toned or straw




Maple Whitish tinged with reddish brown

**MDF** Various colors of white with a light to medium brown substrate

Visit woodgraindoors.com to view the complete offering and select from customizable options for special order. The Full Line Door Catalog is also available for download.



Banak Banak Paint



Finished Elegance<sup>®</sup> White No painting required



Ultralight MDF

Measured in metric units

Prefinished Ash Various finishes (Honey Oak, Gun Stock, and Butterscotch) Finished

White Paint



Trimfinity™



Knotty Pine Honey-toned or straw like color while the knots are generally reddish brown



OAK Medium brown with reddish tint



Radiata Pine Pale cream




Cherry Range of colors including white, light red, deep red, and a reddish brown



Mahogany Reddish Brown



GHT	CASING	BASE	CROWN
	2-1/4"	3-1/4"	3-5/8"
	2-1/4" - 3-1/4"	4-1/4" – 5-1/4"	4-1/4" – 5-1/4"
	2-1/4" – 3-1/4"	4-1/4" – 5-1/4"	4-1/4" – 5-1/4"
	3-1/4" – 3-1/2"	5-1/4" – 7-1/4"	4-5/8" – 6"
re	3-1/4" – 3-1/2"	7-1/4"	7 "



## CEILING





## CEILING

No. 45

## CROWN

9/16" X 5-1/4" X 16'	
Part No. 10000470   Primed Fingerjoint Pine	
Part No. 10000303   Raw Fingerjoint Pine	
9/16" X 5-1/4" X RL	
Part No. 10000662   Solid Pine	
15mm X 5-1/4" X 16'	
Part No. 10000964   Primed MDF	



9/16" X 5-1/4" X 16'

Part No. 10003525 | Primed MDF








15mm X 5" X 16'



## **CROWN**



#### No. 48

9/16" X 4-1/4" X 16' Part No. 10000473 | Primed Fingerjoint Pine Part No. 10000305 | Raw Fingerjoint Pine 9/16" X 4-1/4" X RL Part No. 10000665 | Solid Pine No. 47

9/16" X 4-5/8" X 16'

14mm X 4-5/8" X 16'

Part No. 10000966 | Primed MDF

Part No. 10000471 | Primed Fingerjoint Pine

#### No. 51

9/16" X 3-1/4" X 16' Part No. 10000478 | Primed Fingerjoint Pine 9/16" X 3-1/4" X RL Part No. 10000668 | Solid Pine

16 Jackson, MS | 800.756.0199 | WOODGRAINDISTRIBUTION.COM

## CEILING

#### No. 49

9/16" X 3-5/8" X 16'

Part No. 10000475 | Primed Fingerjoint Pine

9/16" X 3-5/8" X RL

Part No. 10000666 | Solid Pine

15mm X 3-5/8" X 16'

Part No. 10000970 | Primed MDF

15mm X 3-5/8" X 12'

Part No. 10000972 | Primed MDF

11/16" X 3-5/8" X 12'

Part No. 10000956 | Trimfinity




No. 52


9/16" X 2-3/4" X 16'


Part No. 10000479 | Primed Fingerjoint Pine

9/16" X 2-3/4" X RL

Part No. 10000670 | Solid Pine







No. 70

9/16" X 2-3/4" X RL

Part No. 10000677 | Solid Pine

#### No. 60

9/16" X 1-3/4" X RL

Part No. 10000674 | Solid Pine

## CEILING


#### No. 54

9/16" X 2-1/4" X 16'

Part No. 10000480 | Primed Fingerjoint Pine

9/16" X 2-1/4" X RL

Part No. 10000673 | Solid Pine





## **CROWN ENHANCER**

#### No. 74

9/16" X 1-3/4" X 16' Part No. 10000482 | Primed Fingerjoint Pine 9/16" X 1-3/4" X RL

Part No. 10000678 | Solid Pine






#### No. 75


9/16" X 1-5/8" X 16' Part No. 10000483 | Primed Fingerjoint Pine 9/16" X 1-5/8" X RL Part No. 10000681 | Solid Pine

No. 849

1-1/16" X 1-1/2" X 16'

Part No. 10004925 | Primed Fingerjoint Pine






No. 599

5/8" X 4-1/2" X 16'

Part No. 10001120 | Primed MDF



**No. 1701** 5/8" X 4-1/4" X 16'


Part No. 10000599 | Primed Fingerjoint Pine

## DOOR AND WINDOW

## CASING

**No. 1711** 13/16" X 5-1/2" X 10'

Part No. 10000377 | Raw Fingerjoint Pine




#### No. 1002

9/16" X 3-9/16" X 16' Part No. 10000578 | Primed Fingerjoint Pine

12mm X 3-9/16" X 16'

Part No. 10001017 | Primed MDF

## CASING



#### No. RB03

1-1/16" X 3-1/2" X 17'

Part No. 10001892 | Primed Fingerjoint Pine


25mm X 3-1/2" X 16'


Part No. 10001062 | Primed MDF

No. 1006

9/16" X 3-9/16" X 16'

Part No. 10000579 | Primed Fingerjoint Pine






## DOOR AND WINDOW

#### No. LC11

5/8" X 3-1/2" X 16'

Part No. 10000651 | Primed Fingerjoint Pine



No. 445
11/16" X 3-1/4" X 17'
Part No. 10001890   Primed Fingerjoint Pine
Part No. 10001888   Raw Fingerjoint Pine
11/16" X 3-1/4" X 7'4"
Part No. 10000345   Raw Fingerjoint Pine
15mm X 3-1/4" X 16'
Part No. 10000998   Primed MDF


## DOOR AND WINDOW

## CASING

## CASING

No. 1646
7/8" X 3-1/4" X 16'
Part No. 10000593   Primed Fingerjoint Pine
7/8" X 3-1/4" X 17'
Part No. 10001326   Primed Fingerjoint Pine
7/8" X 3-1/4" X 7'3"
Part No. 10000595   Primed Fingerjoint Pine
7/8" X 3-1/4" X RL
Part No. 10000879   Solid Pine







#### No. 444M

5/8" X 3-1/4" X 17' Part No. 10000622 | Primed Fingerjoint Pine 5/8" X 3-1/4" X RL Part No. 10000900 | Solid Pine

#### No. 1682


5/8" X 3-1/4" X 16' Fluted


Part No. 10000597 | Primed Fingerjoint Pine

No. L399

7/8" X 3-1/4" X 16'

Part No. 10001434 | Primed Fingerjoint Pine





## DOOR AND WINDOW


#### No. SL01

7/8" X 3-1/4" X 16'

Part No. 10000466 | Raw Fingerjoint Pine

7/8" X 3-1/4" X 7'4"

Part No. 10001188 | Raw Fingerjoint Pine




#### No. C11

13/16" X 3-7/32" X 17'

Part No. 10003220 | Primed Fingerjoint Pine

## CASING

## CASING



#### No. 399

3/4" X 3-3/16" X 16' Part No. 10000539 | Primed Fingerjoint Pine 3/4" X 3-3/16" X 17' Part No. 10001325 | Primed Fingerjoint Pine 3/4" X 3-3/16" X 7'3" Part No. 10001659 | Primed Fingerjoint Pine



#### No. 324

 11/16" X 2-1/4" X 14'

 Part No. 10000520 | Primed Fingerjoint Pine

 Part No. 10000323 | Raw Fingerjoint Pine

 11/16" X 2-1/4" X RL

 Part No. 10000773 | Solid Pine

 15mm X 2-1/4" X 14'

 Part No. 10000983 | Primed MDF



#### No. 366

 11/16" X 2-1/4" X 14'

 Part No. 10000529 | Primed Fingerjoint Pine

 11/16" X 2-1/4" X 7'

 Part No. 10000531 | Primed Fingerjoint Pine

 11/16" X 2-1/4" X RL

 Part No. 10000781 | Solid Pine

 15mm X 2-1/4" X 14'

 Part No. 10000989 | Primed MDF




#### No. 327

11/16" X 2-1/4" X 14'

Part No. 10000522 | Primed Fingerjoint Pine

11/16" X 2-1/4" X RL

Part No. 10000775 | Solid Pine



## DOOR AND WINDOW

#### No. 356

11/16" X 2-1/4" X 14'
Part No. 10000525   Primed Fingerjoint Pine
Part No. 10000327   Raw Fingerjoint Pine
Part No. 10000959   Trimfinity
11/16" X 2-1/4" X RL
Part No. 10000778   Solid Pine
11/16" X 2-1/4" X 7'
Part No. 10000527   Primed Fingerjoint Pine
Part No. 10000328   Raw Fingerjoint Pine
Part No. 10000779   Solid Pine
15mm X 2-1/4" X 14'

Part No. 10000985 | Primed MDF



#### No. 387

5/8" X 2-1/4" X RL

Part No. 10000786 | Solid Pine

No. 3562

1/2" X 2-1/4" X RL

Part No. 10000298 | Oak

## CASING

#### No. 1833

 11/16" X 2-1/4" X 16'

 Part No. 10000604 | Primed Fingerjoint Pine

 11/16" X 2-1/4" X RL

 Part No. 10000883 | Solid Pine




No. 280

**BACK BAND** 

11/16" X 1-1/16" X 16'

Part No. 10001241 | Primed Fingerjoint Pine

**STOP** 




#### No. A214

5/8" X 2-1/4" X 14'

Part No. 10000635 | Primed Fingerjoint Pine

5/8" X 2-1/4" X RL

Part No. 10000912 | Solid Pine



#### No. 905

7/16" X 1-5/8" X RL

Part No. 10000826 | Solid Pine

28 Jackson, MS | 800.756.0199 | WOODGRAINDISTRIBUTION.COM

## DOOR AND WINDOW



No. 281

11/16" X 1-1/8" X RL

Part No. 10000763 | Solid Pine




#### No. 826

3/8" X 1-3/8" X RL

Part No. 10000813 | Solid Pine


### **STOP**

## **STOP**



#### No. 856 3/8" X 1-3/8" X RL

Part No. 10000816 | Solid Pine



No. 916

3/8" X 1-3/8" X RL

Part No. 10000828 | Solid Pine



#### No. 876

7/16" X 1-3/8" X RL


Part No. 10000819 | Solid Pine



#### No. 827


3/8" X 1-1/4" X RL

Part No. 10000814 | Solid Pine



### No. 887 3/8" X 1-1/4" X 17' Part No. 10001144 | Primed Fingerjoint Pine 3/8" X 1-1/4" X 14' Part No. 10000573 | Primed Fingerjoint Pine Part No. 10000355 | Raw Fingerjoint Pine 3/8" X 1-1/4" X 7' Part No. 10000574 | Primed Fingerjoint Pine Part No. 10000356 | Raw Fingerjoint Pine Part No. 10000823 | Solid Pine 3/8" X 1-1/4" X RL Part No. 10000822 | Solid Pine

## **DRIP CAP**



No. 188 1-1/16" X 1-5/8" X 16'

## DOOR AND WINDOW



#### No. 937

7/16" X 1-1/4" X 14'

Part No. 10000576 | Primed Fingerjoint Pine

7/16" X 1-1/4" X RL

Part No. 10000837 | Solid Pine



No. 941 7/16" X 3/4" X RL

Part No. 10000840 | Solid Pine

Part No. 10000509 | Primed Fingerjoint Pine

## DOOR AND WINDOW

## WINDOW STOOL

## WINDOW STOOL



#### No. 1023

11/16" X 7-1/4" X 16'

Part No. 10001157 | Primed Fingerjoint Pine

#### No. 1195

11/16" X 2-1/2" X RL

Part No. 10000859 | Solid Pine

### **BRICK MOULD**

#### No. 1022

11/16" X 6-1/4" X 16'


Part No. 10000583 | Primed Fingerjoint Pine

#### No. 1021

11/16" X 5-1/4" X 16'

Part No. 10000581 | Primed Fingerjoint Pine

Part No. 10000363 | Raw Fingerjoint Pine





## DOOR AND WINDOW

#### No. 1077

1-1/16" X 3-1/4" X RL

Part No. 10000855 | Solid Pine



### No. 180 1-3/16" X 2" X 17' Part No. 10000506 | Primed Fingerjoint Pine 1-3/16" X 2" X RL

Part No. 10000722 | Solid Pine

## WINDOW SILL


## CHAIR RAIL / PANEL MOULD




#### No. WDS2

1-1/4" X 4-3/4" X 12'

Part No. 10000659 | Primed Fingerjoint Pine



## WINDOW SILL NOSE



No. WDS1 1-1/8" X 1-11/16" X 12'

Part No. 10000658 | Primed Fingerjoint Pine

#### No. 300

1-1/16" X 2-3/4" X RL


Part No. 10000771 | Solid Pine

WALL


#### No. 297

5/8" X 3" X 16'

Part No. 10000515 | Primed Fingerjoint Pine

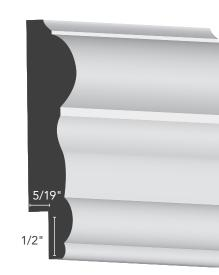


## CHAIR RAIL / PANEL MOULD



No. 1001	
11/16" X 2-3/4" X 16'	
	_

Part No. 10001121 | Primed Fingerjoint Pine




#### No. 390

11/16" X 2-5/8" X 16'

Part No. 10000537 | Primed Fingerjoint Pine

11/16" X 2-5/8" X RL

Part No. 10000788 | Solid Pine



#### No. PM06

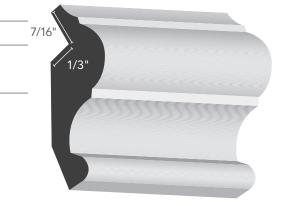
11/16" X 1-15/16" X 16' Part No. 10000457 | Raw Fingerjoint Pine 11/16" X 1-7/8" X RL Part No. 10000930 | Solid Pine



#### No. 298R

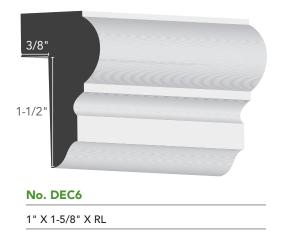
5/8" X 2-1/2" X RL

Part No. 10000887 | Solid Pine



## CHAIR RAIL / PANEL MOULD


## **CHAIR RAIL / PANEL MOULD**



Part No. 10000924 | Solid Pine



7/8" X 1-5/8" X RL Part No. 10000923 | Solid Pine




No. 1217 1/2" X 1-1/2" X RL

Part No. 10000871 | Solid Pine




11/16" X 1-5/8" X RL

Part No. 10000874 | Solid Pine



No. 4275 1-1/16" X 1-5/8" X RL

Part No. 10000898 | Solid Pine



No. PM07

11/16" X 1-5/16" X RL

Part No. 10000931 | Solid Pine





No. PM01 3/4" X 1-5/16" X RL

Part No. 10000928 | Solid Pine



No. APAN 3/4" X 1-1/4" X RL

Part No. 10000914 | Solid Pine

## CHAIR RAIL / PANEL MOULD

## CORNER



9/16" X 1-1/8" X RL

Part No. 10000766 | Solid Pine



3/4" X 1" X RL


Part No. 10000922 | Solid Pine



#### No. 304H

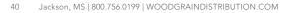
9/16" X 4-1/4" X 16'

Part No. 10000391 | Raw Fingerjoint Pine



#### No. 205

1-	-1/8" X 1-1/8" X 12'	
Pa	art No. 10001883   Primed Fingerjoint Pine	
1-1/8" X 1-1/8" X RL		
Part No. 10000728   <mark>Solid Pine</mark>		
1-1/8" X 1-1/8" X 8'		
Part No. 10000729   Solid Pine		
1" X 1" X 8'		
Part No. 10004240   Painted		





#### No. 204

1-5/16" X 1-5/16" X RL

Part No. 10000726 | Solid Pine




#### No. 206

11/16" X 11/16" X RL

Part No. 10000730 | Solid Pine


## BASE



No. 1867

15mm X 7-1/4" X 16'


Part No. 10001026 | Primed MDF



#### No. B227

14mm X 7-1/4" X 16'


Part No. 10001507 | Primed MDF



#### No. H695

#### 9/16" X 6-1/2" X 16'

Part No. 10000450 | Raw Fingerjoint Pine



#### No. 285

9/16" X 5-1/4" X 16'


Part No. 10001258 | Primed MDF



#### No. 5163

9/16" X 5-1/4" X 16'

Part No. 10000627 | Primed Fingerjoint Pine



#### No. 1866

15mm X 5-1/4" X 16'

Part No. 10001024 | Primed MDF

#### No. 618

9/16" X 5-1/4" X 16'

Part No. 10000553 | Primed Fingerjoint Pine

Part No. 10000347 | Raw Fingerjoint Pine


9/16" X 5-1/4" X RL

Part No. 10000799 | Solid Pine

12mm X 5-1/4" X 16'

Part No. 10001001 | Primed MDF

## FLOOR



No. 1913 15mm X 5-1/4" X 16' Part No. 10001030 | Primed MDF




#### No. 5180

9/16" X 5-1/4" X 16'

Part No. 10000629 | Primed Fingerjoint Pine

9/16" X 5-1/4" X RL

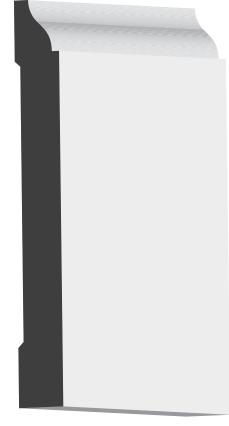
Part No. 10000907 | Solid Pine



#### No. LB11

9/16" X 4-1/2" X 16'

Part No. 10000650 | Primed Fingerjoint Pine



#### No. 620

#### 9/16" X 4-1/4" X 16'

Part No. 10000555 | Primed Fingerjoint Pine


Part No. 10000348 | Raw Fingerjoint Pine

9/16" X 4-1/4" X RL

Part No. 10000800 | Solid Pine

12mm X 4-1/4" X 16'


Part No. 10001003 | Primed MDF



No. 623


9/16" X 3-1/4" X 16' Part No. 10000556 | Primed Fingerjoint Pine 9/16" X 3-1/4" X RL Part No. 10000802 | Solid Pine 12mm X 3-1/4" X 16' Part No. 10001005 | Primed MDF 9/16" X 3-1/4" X 12' Part No. 10000960 | Trimfinity

## BASE



### No. 443 9/16" X 3-1/4" X 16' Part No. 10000545 | Primed Fingerjoint Pine 9/16" X 3-1/4" X RL

Part No. 10000791 | Solid Pine




#### No. 1832

9/16" X 3-1/4" X 16'

Part No. 10000603 | Primed Fingerjoint Pine

9/16" X 3-1/4" X RL


Part No. 10000882 | Solid Pine



No. A314

9/16" X 3-1/4" X 16'

Part No. 10000637 | Primed Fingerjoint Pine





5/8" X 3-1/4" X RL

Part No. 10000808 | Solid Pine

## BASE




#### No. KBAS

9/16" X 3-1/4" X 16'

Part No. 10000649 | Primed Fingerjoint Pine

9/16" X 3-1/4" X RL

Part No. 10000925 | Solid Pine



#### No. 713

9/16" X 3-1/4" X 16'

Part No. 10000567 | Primed Fingerjoint Pine

9/16" X 3-1/4" X RL

Part No. 10000809 | Solid Pine

12mm X 3-1/4" X 16'


Part No. 10001014 | Primed MDF



#### No. 6540

3/8" X 3" X RL

Part No. 10000301 | Oak



No. 724

1/2" X 3" X 16'


Part No. 10000569 | Primed Fingerjoint Pine

1/2" X 3" X RL

Part No. 10000811 | Solid Pine

## **BASE CAP**

## **BASE SHOE**



#### No. 163

11/16" X 1-3/8" X 16'

Part No. 10000498 | Primed Fingerjoint Pine

11/16" X 1-3/8" X RL

Part No. 10000716 | Solid Pine

No. 1207

11/16" X 7/8" X RL

Part No. 10000863 | Solid Pine





#### No. 126

1/2" X 3/4" X RL

Part No. 10000705 | Solid Pine



#### No. 129

7/16" X 11/16" X 16'


Part No. 10000493 | Primed Fingerjoint Pine

7/16" X 11/16" X RL

Part No. 10000706 | Solid Pine

## MULL

## **COVE MOULD**



#### No. 985


1/2" X 2-1/4" X RL Part No. 10000844 | Solid Pine

No. 85

9/16" X 1-3/4" X RL Part No. 10000683 | Solid Pine

No. 988 3/8" X 1-3/8" X RL

Part No. 10000848 | Solid Pine





## CHAMFER

No. 995

3/4" X 3/4" X RL

Part No. 10000285 | <mark>Banak</mark>






## GENERAL PURPOSE

#### No. 84

9/16" X 2-1/4" X RL

Part No. 10000682 | Solid Pine



#### No. 86

9/16" X 1-5/8" X RL

Part No. 10000685 | Solid Pine

## **COVE MOULD**

## SQUARE



No. 92 3/4" X 7/8" X RL Part No. 10000686 | Solid Pine



#### No. 100

 11/16" X 11/16" X 16'

 Part No. 10000486 | Primed Fingerjoint Pine

 11/16" X 11/16" X RL

 Part No. 10000688 | Solid Pine

 11/16" X 11/16" X 8'

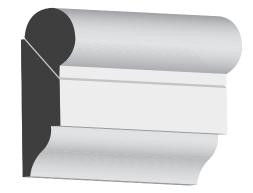
 Part No. 10000689 | Solid Pine

## **SCREEN STOCK**


## **PICTURE MOULD**

## SHINGLE

No. 249		
11/16" X 1-1/2" X 16' (4EE)		
Part No. 10000315   Raw Fingerjoint Pine		
11/16" X 1-1/2" X RL (4EE)		
Part No. 10000748   Solid Pine		



No. 273 11/16" X 1-3/4" X 16' Part No. 10000514 | Primed Fingerjoint Pine



**No. 210** 5/8" X 1-5/8" X 16'

Part No. 10000511 | Primed Fingerjoint Pine


## **PARTING STOP**

## GENERAL PURPOSE

#### No. 239

3/4" X 3/4" X RL

Part No. 10000744 | Solid Pine



#### No. 254

1/2" X 3/4" X RL

Part No. 10000751 | Solid Pine

## LATTICE

## HANDRAIL



#### No. 265

5/16" X 1-3/4" X RL

Part No. 10000753 | Solid Pine

#### No. 266

1/4" X 1-1/2" X 12'

Part No. 10001884 | Primed Fingerjoint Pine

1/4" X 1-1/2" X RL

Part No. 10000754 | Solid Pine


#### No. 267

1/4" X 1-5/16" X RL Part No. 10000756 | Solid Pine

#### No. 268

1/4" X 1-1/8" X RL

Part No. 10000759 | Solid Pine



#### No. 230

1-1/2" X 1-11/16" X RL

Part No. 10000733 | Solid Pine

## SCREEN

No. 142

1/4" X 3/4" X RL Part No. 10000711 | Solid Pine






No. 144

1/4" X 3/4" X RL

Part No. 10000713 | Solid Pine




## GENERAL PURPOSE

#### No. 1203

1-1/4" X 2-1/4" X RL Part No. 10000861 | Solid Pine 1-1/4" X 2-1/4" X 16'

Part No. 10000862 | Solid Pine




#### No. 231

1-1/2" X 1-11/16" X RL

Part No. 10000734 | Solid Pine

## ROUND

## **QUARTER ROUND**



#### No. 233

1-1/4" X 16' Part No. 10004419 | Solid Pine 1-1/4" X RL Part No. 10000738 | Solid Pine 1-5/16" X RL Part No. 10001399 | Solid Pine

1-5/16" X 8'

Part No. 10003265 | White Vinyl Wrapped

1-5/16" X 6'

Part No. 10003266 | White Vinyl Wrapped




#### No. 106

11/16" X 11/16" X 16'		
Part No. 10000487   Primed Fingerjoint Pin		
11/16" X 11/16" X RL		
Part No. 10000694   <mark>Solid Pine</mark>		
Part No. 10000290   Oak		

#### No. 232

1-7/16" X RL

Part No. 10000737 | Solid Pine





## GENERAL PURPOSE

#### No. 105

3/4" X 3/4" X RL Part No. 10000693 | Solid Pine 3/4" X 3/4" X 12' Part No. 10000957 | Trimfinity

3/4" X 3/4" X 8'

Part No. 10004219 | Painted






No. 108

1/2" X 1/2" X RL

Part No. 10000698 | Solid Pine

## S-4-S STOCK

## CASING



#### No. 1646


7/8" X 3-1/4" X 7'3"

Part No. 10000595 | Primed Fingerjoint Pine

No. 248

11/16" X 1-3/4" X RL


Part No. 10000745 | Solid Pine



No. 1220

7/16" X 2" X RL

Part No. 10000876 | Solid Pine




## DOOR SHOP COMPONENTS

#### No. 445

11/16" X 3-1/4" X 7'4"

Part No. 10000345 | Raw Fingerjoint Pine




#### No. SL01

7/8" X 3-1/4" X 7'4"

Part No. 10001188 | Raw Fingerjoint Pine

## CASING


## CASING



#### No. 399

3/4" X 3-3/16" X 7'3"


Part No. 10001659 | Primed Fingerjoint Pine



**STOP** 

#### No. 356

11/16" X 2-1/4" X 7' Part No. 10000527 | Primed Fingerjoint Pine Part No. 10000328 | Raw Fingerjoint Pine Part No. 10000779 | Solid Pine








#### No. 366

11/16" X 2-1/4" X 7'

Part No. 10000531 | Primed Fingerjoint Pine



## DOOR SHOP COMPONENTS

#### No. 324

11/16" X 2-1/4" X 7'

Part No. 10000521 | Primed Fingerjoint Pine

#### No. 887

3/8" X 1-1/4" X 7'

Part No. 10000574 | Primed Fingerjoint Pine

Part No. 10000356 | Raw Fingerjoint Pine

Part No. 10000823 | Solid Pine


#### No. 180

1-3/16" X 2" X 7'

Part No. 10000504 | Primed Fingerjoint Pine

## **FLAT JAMB**

## **SPLIT JAMB**






Primed Fingerjoint Pine	Raw Fingerjoint Pine
1-1/4" X 4-9/16" X 98" DRB	11/16" X 4-5/8" X 81-11/16"
Part No. 10004735	Part No. 10000243
1-1/4" X 4-9/16" X 82" DRB	11/16" X 4-5/8" X 81-11/16" TG
Part No. 10004738	Part No. 10000231
11/16" X 4-5/8" X 97-11/16"	11/16" X 4-7/8" X 81-11/16" TG Part No. 10001276
Part No. 10004410	
11/16" X 4-5/8" X 81-11/16" TG	11/16" X 4-5/8" X 97-11/16" TTG
Part No. 10001138	Part No. 10001293
11/16" X 4-5/8" X 81-11/16"	11/16" X 6-5/8" X 97-11/16" TTG
Part No. 10000255	Part No. 10000235
Pine Veneer	
11/16" X 4-5/8" X 81-11/16" TG	

Part No. 10000262

**Primed Fingerjoint Pine** 1-1/16" X 4-9/16" X 81-11/16" B=2-3/4" Part No. 10000953 1-1/16" X 4-9/16" X 97-11/16" B=2-3/4" Part No. 10001794 4-5/8" X 81-11/16" Jamb Extender Part No. 10001852

## **EXTERIOR FRAME**



1-1/4" X 4-5/8" X 82" Part No. 10001442 1-1/4" X 4-9/16" X 85" Part No. 10001409 1-1/4" X 4-9/16" X 98-3/4" Part No. 10003974

## DOOR SHOP COMPONENTS

1-1/4" X 4-9/16" X 98-3/4"

Part No. 10003973



## SUPERIOR EXTERIOR PROTECTION.

# EXTERIOR MOULDING

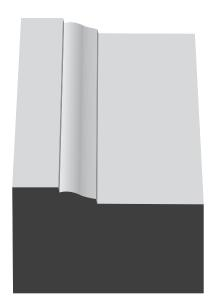


The exposed trim work is a small, yet significant, detail to the overall craftsmanship of a home. Exterior moulding is a functional component to sealing and protecting the home, while also adding character and style.

Woodgrain Distribution offers a variety of exterior moulding profiles in Polyvinyl Chloride (PVC). PVC is a plastic product manufactured for exterior applications due to its ability to endure all types of weather conditions.

Our PVC moulding installs like traditional wood moulding, and proves to be a durable solution for moisture and rot resistant exterior moulding. With UV protection as well as the ability to paint, PVC is an ideal solution for the home.

## **BRICK MOULD / BRICK MOULD SET**



No. 180	
1-3/16" X 2" X 17'	
Part No. 10001760   PVC	
1-3/16" X 2" X 7' (2 LEGS + 1 HEADER)	
Part No. 10001345   PVC	



**DRIP CAP** 



#### No. 197

11/16" X 1-5/8" X 16'

Part No. 10000946 | PVC



**DESIGNING A ROOM** 



# HAS NEVER BEEN EASIER.

and trim that you'll need to create a custom craftsman look in any room. Each piece is selected to work together and make designing a room even easier.

## CROWN



No. 425	
11/16" X 4-1/4" X 16'	
Part No. 10010953   Primed MDF	

No. 931M 1-1/4" X 5-5/16" X 7' Part No. 10011088 | Primed MDF

HEADER


74 Jackson, MS | 800.756.0199 | WOODGRAINDISTRIBUTION.COM

## TIMELESS CRAFTSMAN



## CASING


#### CASING



#### No. 45E2

11/16" X 4-1/2" X 16'

Part No. 10010987 | Primed MDF



#### No. 35E2

11/16" X 3-1/2" X 16'

Part No. 10010988 | Primed MDF



#### No. 25E2

11/16" X 2-1/2" X 16'

Part No. 10010989 | Primed MDF

## TIMELESS CRAFTSMAN

#### WINDOW STOOL

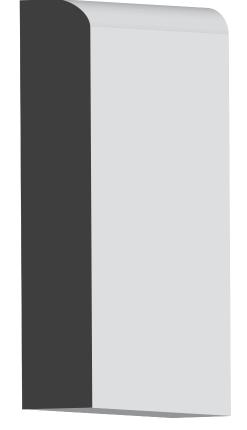
#### **PLINTH BLOCK**



#### No. WSTL45

11/16" X 4-1/2" X 16'

Part No. 10011087 | Primed MDF



No. PB475

13/16" X 4-3/4" X 7-3/4"


Part No. 10011111 | Primed MDF

## TIMELESS CRAFTSMAN



No. PB275 13/16" X 2-3/4" X 7-3/4"

Part No. 10011110 | Primed MDF



#### No. 75E1

11/16" X 7-1/2" X 16'

Part No. 10010954 | Primed MDF

#### No. 65E1

11/16" X 6-1/2" X 16'

Part No. 10010955 | Primed MDF

#### No. 55E1

11/16" X 5-1/2" X 16'

Part No. 10010986 | Primed MDF

## TIMELESS CRAFTSMAN





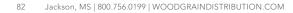




Finished Elegance<sup>®</sup> is a practical solution to achieve a durable, flawless finish for your interior space. Finished Elegance can be installed in three easy steps: Just cut, install and caulk. Perfect cuts line up every time and no painting is required.

Not only is Finished Elegance easy to use and stunning to see, it stands up to even the harshest wear and tear. Finished Elegance offers superior resistance to scratching, marring, dents, moisture, and splitting.

The secret? Finished Elegance is coated with Eastman Cerfis™ technology, which allows for its tough-as-nails exterior and silky-smooth, clean finish.



# A SIMPLY ELEGANT WAY T **BEAUTIFY YOUR HOME.**

#### FINISHED ELEGANCE®

#### **CROWN**

#### CASING

#### **STOP**





No. 49 7/16" X 3-5/8" X 16'

CASING

Part No. 10001682 | Finished Elegance

No. 53 9/16" X 2-5/8" X 16' Part No. 10001677 | Finished Elegance



1" X 3-1/2" X 16'

#### Part No. 10001635 | Finished Elegance



Part No. 10001623 | Finished Elegance

#### **COVE MOULD**





No. 445 11/16" X 3-1/4" X 16'




5/8" X 2-1/4" X 16' Part No. 10001633 | Finished Elegance



No. A214 5/8" X 2-1/4" X 16' Part No. 10001754 | Finished Elegance

## **CHAIR RAIL**



Part No. 10001750 | Finished Elegance

No. 324

Part No. 10001752 | Finished Elegance

No. 390 5/8" X 2-5/8" X 16'

Part No. 10001628 | Finished Elegance

Part No. 10001676 | Finished Elegance







No. 1866 Part No. 10005574 | Finished Elegance

5/8" X 5-1/4" X 16' Part No. 10001624 | Finished Elegance

#### FINISHED ELEGANCE®

#### CORNER



#### 1" X 1" X 8'

Part No. 10001751 | Finished Elegance

Part No. 10005651 | Finished Elegance

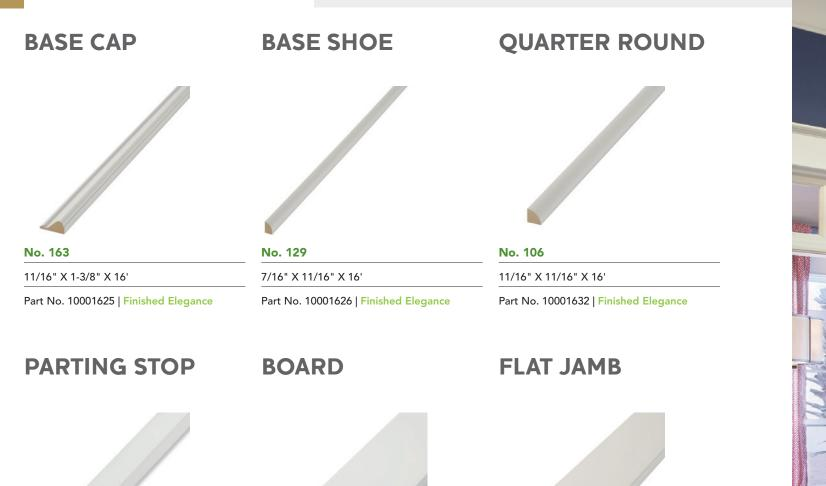


No. 623

1/2" X 3-1/4" X 16'

Part No. 10001630 | Finished Elegance

## FINISHED ELEGANCE®





Part No. 10005575 | Finished Elegance

No. 254

1/2" X 3/4" X 16'

No. 1 X 4

Flat Jamb

3/4" X 3-3/4" X 8' Part No. 10001622 | Finished Elegance 11/16" X 4-5/8" X 8' Part No. 10001634 | Finished Elegance











# **GORGEOUS DESIGN IS ALL IN THE DETAILS.**

## Decra**Mold**<sup>®</sup>

DecraMold<sup>®</sup> is that added touch that makes a space extraordinary. Made from solid pine, DecraMold finishes beautifully with paint, stain or varnish to match the style of any room. Since DecraMold is available in a variety of sizes and installs just like traditional moulding, its uses can be as versatile as your space allows.





## Block**Shop**®

BlockShop<sup>®</sup>, a No-Miter System<sup>®</sup>, eliminates the need for bothersome miter cuts while adding interest to corners. BlockShop can be paired with DecraMold and traditional moulding for easy installation of base, casing, chair rail, crown, and more.

## DECRAMOLD<sup>®</sup> & BLOCKSHOP<sup>®</sup>

#### **CROWN**



No. D-CM-455RL 5/8" X 4-7/16" X RL COLONIAL (APPROX. 50 LF/BNDL)

Part No. 10000087 | Solid Pine



No. D-CM-1176EMRL 5/8" X 4-7/16" X RL EGG & DART (APPROX. 50 LF/BNDL) Part No. 10000077 | Solid Pine



No. D-CM-368DRL 9/16" X 3-5/8" X RL WITH DENTIL (APPROX. 50 LF/BNDL)

Part No. 10000081 | Solid Pine

# **FLUTED CASING**



BASE

No. D-BB-1054EM

(6 PCS/BNDL)

5/8" X 3-1/8" X 8' SOUTHWEST

Part No. 10000063 | Solid Pine



No. D-TM-1090EMRL

**TRIM** 

3/8" X 1-3/4" X RL IVY (APPROX. 50 LF/BNDL)



No. D-CM-368RRL

9/16" X 3-5/8" X RL WITH ROPE (APPROX. 50 LF/BNDL)

Part No. 10000083 | Solid Pine



No. D-CM-268R 9/16" X 2-3/4" X 8' WITH ROPE (6 PCS/BNDL)

Part No. 10000080 | Solid Pine



No. D-CM-268DRL

9/16" X 2-3/4" X RL WITH DENTIL (APPROX. 50 LF/BNDL)

Part No. 10001203 | Solid Pine

## **FLUTED CASING**



No. D-FLC-FLRST

1/2" X 3-1/8" X 7' WITH FLEUR DE LIS ROSETTES (2 SETS/CTN)

Part No. 10000098 | Solid Pine



No. D-FLC-7ST

1/2" X 3-1/8" X 7' WITH ROSETTES (4 SETS/BNDL)

Part No. 10000099 | Solid Pine



No. D-FLC-7 1/2" X 3-1/8" X 7' (12 PCS/BNDL)

Part No. 10000097 | Solid Pine



Part No. 10000065 | Solid Pine

Part No. 10000073 | Solid Pine

No. D-TM-A9

(25 PCS/BNDL)

## DECRAMOLD<sup>®</sup> & BLOCKSHOP<sup>®</sup>

BASE



No. D-BB-650RL

11/16" X 6-5/8" X RL (4 PCS/BNDL)

Part No. 10000074 | Solid Pine



Part No. 10001221 | Solid Pine



No. D-TM-R42

11/16" X 1-3/4" X 8' (10 PCS/BNDL)

Part No. 10000168 | Solid Pine



9/16" X 1-3/16" X 8'



No. D-TM-E7760EM

3/4" X 1-3/16" X 8' (10 PCS/BNDL)

Part No. 10000094 | Solid Pine

## DECRAMOLD<sup>®</sup> & BLOCKSHOP<sup>®</sup>

#### TRIM







No. D-TM-1067EM 5/16" X 3/4" X 8' (10 PCS/BNDL)

No. D-TM-L58EM

7/32" X 17/32" X 8'

Part No. 10000108 | Solid Pine

(25 PCS/CTN)

Part No. 10000092 | Solid Pine

Part No. 10000067 | Solid Pine



No. D-TM-1073EM 5/16" X 3/4" X 8' (10 PCS/BNDL)

Part No. 10000069 | Solid Pine



No. D-TM-L58 7/32" X 17/32" X 8' (25 PCS/CTN)

Part No. 10000107 | Solid Pine



No. D-SM-458EM No. D-SM-S2 5/16" X 2-1/8" X 8' 5/16" X 1-7/8" X 8' (10 PCS/BNDL) (12 PCS/BNDL)

Part No. 10000171 | Solid Pine

Part No. 10000170 | Solid Pine

#### ROSETTE





No. D-PR-375	No. D-R-375
11/16" X 3-3/4" X 3-3/4"	7/8" X 3-3/4" X
(21 PCS/CTN)	(60 PCS/CTN)
FITS MOULDING UP TO 3-1/2"	FITS MOULDIN
Part No. 10000157   Solid Pine	Part No. 10000



Part No. 10000066 | Solid Pine

No. D-TM-1065EM

5/16" X 11/16" X 8'

(10 PCS/BNDL)



No. D-CR-2010EMRL 5/8" X 3" X RL GRAPEVINE (APPROX. 50 LF/BNDL)

Part No. 10001200 | Solid Pine



No. D-CR-2054EM 9/16" X 2" X 8' SOUTHWEST (6 PCS/BNDL)

Part No. 10000070 | Solid Pine

No. D-ROPE4

ROPE

3/8" X 3/4" X 8' (12 PCS/CTN)

Part No. 10000169 | Solid Pine





No. D-R-350	No. D-R-275
1" X 3-1/2" X 3-1/2" (40 PCS/CTN)	1" X 2-3/4" X 2-3/ (60 PCS/CTN)
FITS MOULDING UP TO 3-1/4"	FITS MOULDING
Part No. 10001430   Primed MDF	Part No. 1000143



#### SCALLOP MOULDING

## DECRAMOLD<sup>®</sup> & BLOCKSHOP<sup>®</sup>



-3/4" X 3-3/4"

ULDING UP TO 3-1/2"

10000159 | Solid Pine



No. D-R-375STR

7/8" X 3-3/4" X 3-3/4" (16 PCS/CTN)

FITS MOULDING UP TO 3-1/2"

Part No. 10000166 | Solid Pine



3/4"

5 UP TO 2-1/2"

31 | Primed MDF



No. D-R-2751

7/8" X 2-3/4" X 2-3/4" (36 PCS/CTN)

FITS MOULDING UP TO 2-1/2"

Part No. 10000158 | Solid Pine

#### DECRAMOLD<sup>®</sup> & BLOCKSHOP<sup>®</sup>


#### **PLINTH BLOCK**





#### No. D-PB-334

7/8 X 3-3/4 X 7" (10 PCS/CTN) FITS MOULDING UP TO 3-1/2" Part No. 10000155 | Solid Pine





FITS MOULDING UP TO 3-1/2" Part No. 10001194 | Primed MDF



No. D-PB-375

7/8" X 3-3/4" X 6" (10 PCS/CTN) FITS MOULDING UP TO 3-1/2"

Part No. 10000151 | Solid Pine

#### **INSIDE CROWN CORNER BLOCK**





No. D-ICCB-358	No. D-ICCB-27
3-2/3" X 3-2/3" X 7-1/2" (8 PCS/CTN)	2-3/4" X 2-3/4" X (8 PCS/CTN)
FITS MOULDING UP TO 5-1/2"	FITS MOULDING
Part No. 10001207   Solid Pine	Part No. 100012

#### **OUTSIDE CROWN CORNER BLOCK**



Part No. 10001211 | Solid Pine

#### **CROWN DIVIDER BLOCK**







(10 PCS/CTN)

No. D-PB-2751	No. D-PB-2751-M	
7/8" X 2-3/4" X 4-1/2"	7/8" X 2-3/4" X 4-1/2"	
(18 PCS/CTN)	(34 PCS/CTN)	
FITS MOULDING UP TO 2-1/2"	FITS MOULDING UP TO 2-1/2"	
Part No. 10000149   Solid Pine	Part No. 10001192   Primed MDF	

#### **OUTSIDE CORNER BASE BLOCK**



#### **INSIDE CORNER BASE BLOCK**



FITS MOULDING UP TO 3-1/8"

Part No. 10000103 | Solid Pine

## DECRAMOLD<sup>®</sup> & BLOCKSHOP<sup>®</sup>

75

X 5-5/7"

G UP TO 4"

205 | Solid Pine



No. D-ICCB-250

1-3/4" X 1-3/4" X 4-1/2" (18 PCS/CTN)

FITS MOULDING UP TO 3-1/8"

Part No. 10000101 | Solid Pine



Part No. 10001209 | Solid Pine



No. D-OCCB-250

3-3/16" X 3-3/16" X 4-1/2" (4 PCS/CTN)

FITS MOULDING UP TO 3-1/8"

Part No. 10000145 | Solid Pine



No. D-CDB-250

1-3/4" X 3-3/16" X 4-1/2" (10 PCS/CTN)

FITS MOULDING UP TO 3-1/8"

Part No. 10000075 | Solid Pine

# **SIMPLE SOLUTIONS FOR** FLOORS AND MORE.



Prefinished Ash comes ready to install in three gorgeous colors: gunstock, honey oak and butterscotch. Pre-Finished Ash coordinates well with hardwood floors and enhances their natural beauty.

Dowels apply a clean, polished look that works well in many ways. Woodgrain offers square and round dowels in solid pine and oak. Available in a variety of diameters, dowels are versatile enough to accent moulding or to be used in a creative DIY project.

#### **DOWELS & PREFINISHED ASH**

#### **SQUARE**

1-3/4" X 36"

No. 8310U 5/8" X 36"

No. 8304U

1/4" X 36"

10001816 | Solid Pine



No. 8316U 1" X 36"

Part No. 10001818 | Solid Pine



Part No. 10001817 | Solid Pine

No. 8306U

3/8" X 36"

#### ROUND







Part No. 10001819 | Solid Pine

No. 8308U 1/2" X 36"

#### ROUND



2" X 48" Part No. 10001813 | Solid Pine



Part No. 10001815 | Solid Pine

Part No. 10001811 | Solid Pine



No. 6504U No. 6403U 1/4" X 48" 3/16" X 48" Part No. 10001800 | Solid Pine Part No. 10001812 | Solid Pine



Part No. 10001814 | Solid Pine

No. 6418U 1-1/8" X 48" Part No. 10001810 | Solid Pine



Part No. 10001808 | Solid Pine

Part No. 10001820 | Solid Pine



7/8" X 48"

Part No. 10001807 | Solid Pine

### **DOWELS & PREFINISHED ASH**



Part No. 10001804 | Solid Pine

1/2" X 48"





Part No. 10001802 | Solid Pine



## PREFINISHED ASH — QUARTER ROUND



Part No. 10001574





**PREFINISHED ASH** — **BASE SHOE** 



No. 129 - Honey Oak 7/16" X 11/16" X RL Part No. 10001653

No. 129 - Gun Stock 7/16" X 11/16" X RL Part No. 10001651



No. 129 - Butterscotch 7/16" X 11/16" X RL

Part No. 10001652




## **DOWELS & PREFINISHED ASH**



THE POSSIBILITIES ARE ENDLESS.

Boards are a very versatile trim product used in a variety of traditional and modern applications. Boards serve several purposes – everything from functional applications such as shelving units, cabinetry and skirt boards on stair cases to finer details such as moulding build-ups and fireplace mantels.

Builders, remodelers and homeowners alike are only limited to their imagination with the endless possibilities of board applications.



#### S-4-S BOARDS

#### **S-4-S BOARDS**



11/16" X 15-1/4" X 16'

Part No. 10001083 | Raw MDF

#### No. 1 X 12

3/4" X 11-1/4" X 16'

Part No. 10004726 | Primed Fingerjoint Pine

11/16" X 11-1/4" X 16'

Part No. 10004634 | Primed Fingerjoint Pine

Part No. 10001135 | Raw Fingerjoint Pine

Part No. 10000284 | Raw MDF

17mm X 11-1/4" X 16'

Part No. 10000978 | Prime MDF

#### No. 1 X 8

3/4" X 7-1/4" X 16'

Part No. 10004727 | Primed Fingerjoint Pine


11/16" X 7-1/4" X 16'

Part No. 10004644 | Primed Fingerjoint Pine

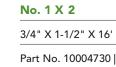
Part No. 10001132 | Raw Fingerjoint Pine

17mm X 7-1/4" X 16'

Part No. 10000976 | Primed MDF



No. 1 X 4
3/4" X 3-1/2" X 16'
Part No. 10004729   Primed Fingerjoint Pir
3/4" X 3-1/2" X 81.25"
Part No. 10005675   Primed Fingerjoint Pir
3/4" X 3-1/2" X 97.25"
Part No. 10005674   Primed Fingerjoint Pir
11/16" X 3-1/2" X 17'
Part No. 10010706   Raw Fingerjoint Pine
17mm X 3-1/2" X 16'
Part No. 10000974   Primed MDF



#### BOARDS

Part No. 10004728 | Primed Fingerjoint Pine


Part No. 10001133 | Raw Fingerjoint Pine

Part No. 10000975 | Primed MDF

' X 16' 04729 | Primed Fingerjoint Pine ' X 81.25" 05675 | Primed Fingerjoint Pine ' X 97.25" 05674 | Primed Fingerjoint Pine /2" X 17'



Part No. 10004730 | Primed Fingerjoint Pine



## NOTES













